
hydroo®

HF, HX, HN SERIES

50Hz





PRESENTATION

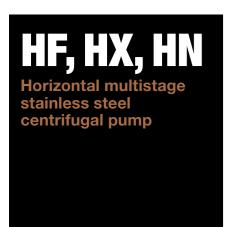
Hydroo Pump Industries SL is an enterprise specialised in the research, development and large-scale production of Stainless Steel centrifugal pumps. We have a vertical integration of the production processes, standing out stamping, welding and motor wiring in 6 value centers and production units. All of them with a high performance management on pump engineering and production quality.

HYDROO has set up a wide range of pumping solutions for many applications as building services, industry, irrigation and industrial process. Customers enjoy of the highest performance in booster sets and pressurization, firefighting sets, pumping of underground water, HVAC, drainage and sewage, utilities, desalination and **OEM** integrations. Versions in 50 Hz and 60 Hz are available, as well as any modification on materials, on request.

Global water challenges require excellence in pumping technologies

and close cooperation between pump designers, manufacturers and pump engineers. In order to better meet the customers' needs and requirements our company is facing an expansion of its operations worldwide, providing timely and effective services in more than 30 countries. With tight relationships in many regions, we're proud to introduce a new regional value center for Europe. We are based near **Barcelona at the Girona** industrial area. Hydroo is a trademark to forge excellent and successful business relationships with our value customers by means of an operative assembling unit and an application engineering unit. HYDROO trademark wants to symbolize the firm commitment for a high level service to our value partners.

At Hydroo we bet on a high level service to our value pump partners.



Applications

Cooling water system
Aquiculture
Domestic water supply
General industrial services
Washing
Environment protection

Description

Light horizontal multistage centrifugal pumps made in Stainless Steel. Standard totally enclosed, fan cooled, insulation class F, IP 55 motors. Single phase motors up to 2,2 kW.

Standard versions are suitable for smart pumping of clean water with a temperature range between -15°C and 70°C. Versions for hot water up to 110°C are available on request.

Performance range

Capacity: Q up to 28 m³/h
Head: H up to 60 m
Temperature: T up to 110 °C
Speed: n 2900 rpm or 3500 rpm
Power: P up to 4,4 kW

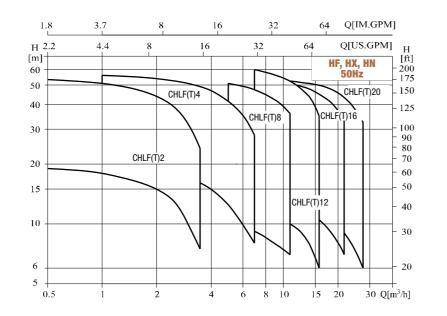
Standard material

HX, HN: standard version made in AlSI304 or AlSI316 L Stainless Steel; pump inlet and outlet in stainless steel.

HF: standard version made in AISI304 or AISI316 L Stainless Steel; pump inlet and outlet in cast iron.



Performance scope



Performance table

Connection port	HF, HX, HN2	HF, HX, HN4	HF, HX, HN8	HF, HX, HN12	HF, HX, HN16, 20
Inlet	G1	G11/4	G1½	G1½	G2
Outlet	G1	G1	G1¼	G1½	G2

Applicable medium

- -Thin and clean non-flammable and non-explosive liquid without solid granules and bers.
- -Mineral water, soft water, pure water, edible vegetable oil and other light chemical mediums.
- -When the density or viscosity of tobe-conveyed liquid is larger than that of water, it is necessary to select driving motor of high power.
- -Whether a specific liquid is suitable for the pump depends on many factors, among which the most important ones are chlorine content. PH value, temperature, solvent and oil content.a

Application

HF, HX, HN type pump are mainly used in industrial field:

- -Air-conditioning system
- -Cooling system
- -Industrial cleaning
- -Water treatment (Water purification)
- -Aquiculture
- -Fertilizing / meeting system
- -Environmental application
- -Other special applications

Motor

- -TEFC motor2-pole
- -Protection class: IP55
- -Insulation class: F
- -Standard voltage, 50Hz: 1 x 220-240V 3 x 220-240V / 380-415V
- -Single phase motor (max): 2.4kW

motor due to too large ow rate.

Operation conditions

-Liquid temperature:
Normal temperature type: -15°C~+70°C
Hot water type: -15°C~+110°C

- -Ambient temperature: up to +40°C
- -Max. operation pressure: 10 bar
- Max. inlet pressure is limited by max.
 Operation Pressure

Curve conditions

Following conditions are suitable for the performance curves shown above.

- -All curves are based on the measured values of constant motor speed 2900r/min;
- -Curve tolerance in conformity with ISO9906 Annex A.
- -Measurement is done with 20°C air-free water, kinematic viscosity of lmm2/sec.
- -The operation of pump shall refer to the performance region described by the thickened curve to prevent overheating due to too small ow rate or overload of

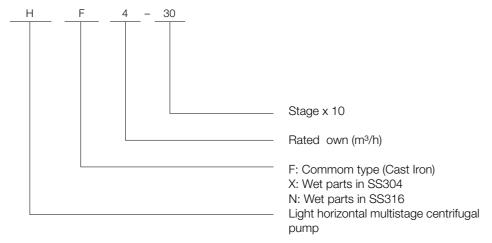
Pump

- -Horizontal multistage non-self-priming centrifugal pump, attached with long shaft electric motor.
- -Compact structure renders small size of pump; axial inlet and radial outlet.

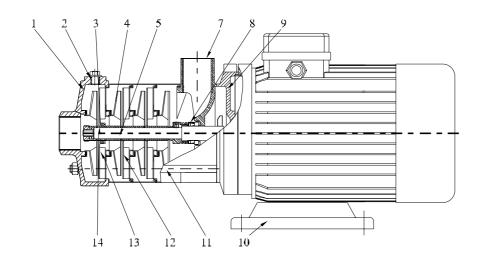
4 HYDROO

Definition of model

HF Example:



Section drawing

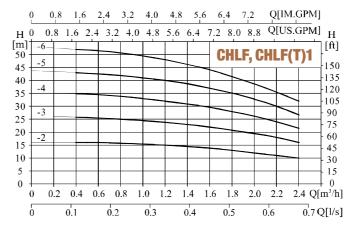


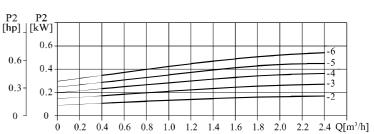
Material

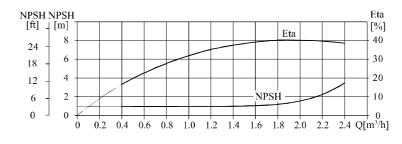
N°	Name	Material	AISI/ASTM
2	Plug	Stainless steel	AISI304
3	Bearing	Tungsten carbide	
4	Impeller	Stainless steel	AISI304
5	Shaft	Stainless steel	AISI304
8	Mechanical seal		
9	Motor end cover	Aluminum Alloy	
10	Base plate	Cast Iron	
11	Staybolt	Stainless steel	AISI304
12	Diffuser	Stainless steel	AISI304
13	Support diffuser	Stainless steel	AISI304
14	Impeller sleeve	Stainless steel	AISI304
		HX	
1	Suction	Stainless steel	AISI304
7	Discharge	Stainless steel	AISI304
		HF	
1	Suction	Cast Iron	ASTM25B
7	Discharge	Cast Iron	ASTM25B

HF, HX, HN 1

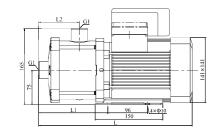
Performance curve ISO9906 Annex A 2900rpm

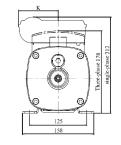






Installation sketch





Performance table

Model	Driving motor (kW)	Q (m ³ /h)	0.4	0.6	0.8	1	1.2	1.4	1.6	1.8	2	2.2	2.4
HF, HX, HN1-20	0.25		16	16	15.5	15.5	15	14.5	13.5	13	12	11	10
HF, HX, HN1-30	0.37		25.5	25.5	25	24.5	24	23	22	20.5	19.5	18	16
HF, HX, HN1-40	0.37	H (m)	34.8	34.5	33.8	33	32	31	29.5	28	26	24	21.5
HF, HX, HN1-50	0.45	()	43	42.5	42	41	40	38.5	37	35	32.5	30	27
HF, HX, HN1-60	0.45		52	51.5	50.5	49.5	48	46.5	44	41.5	38.5	35.5	32

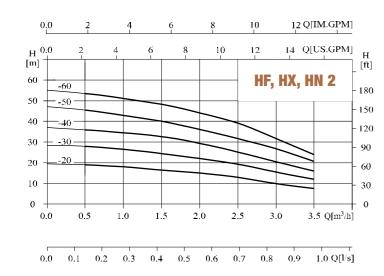
Size and weight

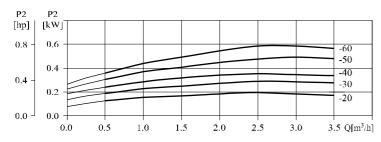
			Size	(mm)		Weight (kg)
Motor	Model	L	L1	L2	K	
	HF, HX, HN1-20	322	131	72	/90	10
	HF, HX, HN1-30	322	131	72	/90	10
Three-phase/ Single-phase	HF, HX, HN1-40	340	149	90	/90	11
on gio prideo	HF, HX, HN1-50	358	167	108	/90	11
	HF, HX, HN1-60	376	185	126	/90	12

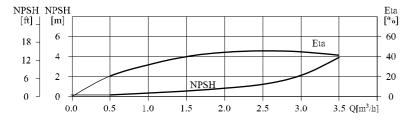
6 | HYDROO

HF, HX, HN 2

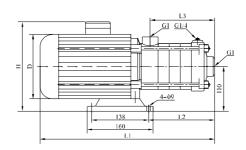
Performance curve ISO9906 Annex A 2900rpm

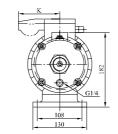






Installation sketch





Performance table

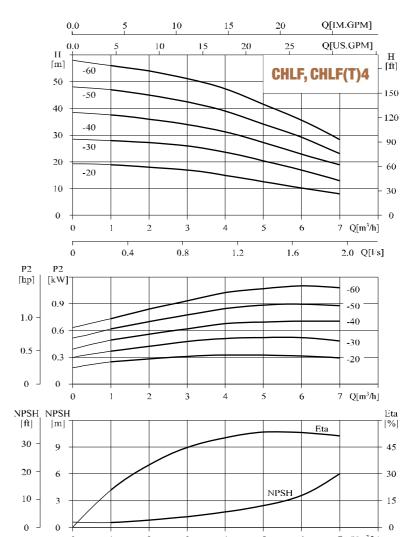
Model	Driving m	Driving motor (kW)		0.5	4	4.5	2	2.5	3	2.5
Model	(kW)	(hp)	Q (m ³ /h)	0,5		1,5		2,5	, s	3,5
HF, HX, HN2-20	0.37	0.5		19	18	16.5	15	13	10	7.5
HF, HX, HN2-30	0.37	0.5		28	26.5	24.5	22	19	15.5	12
HF, HX, HN2-40	0.55	0.75	H (m)	36	34.5	33	29	25	20.5	16
HF, HX, HN2-50	0.55	0.75	,	45.5	43	40	36	31.5	26.5	20.5
HF, HX, HN2-60	0.75	1		53.5	51	48	44	39	32	24

Size and weight

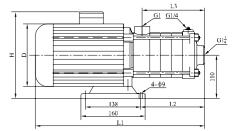
Madau	Madel		Size (mm)								
Motor	Model	L1	L2	L3	D	Н	K				
	HF, HX, HN2-20	305	87	84	145	215/230	/96	15			
	HF, HX, HN2-30	323	105	102	145	215/230	/96	15			
Three-phase/ Single-phase	HF, HX, HN2-40	341	123	120	145	215/230	/96	15			
Olligic priase	HF, HX, HN2-50	359	141	138	145	215/230	/96	15			
	HF, HX, HN2-60	422	159	156	170	225/245	/100	17			

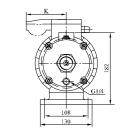
HF, HX, HN 4

Performance curve ISO9906 Annex A 2900rpm



Installation sketch





Performance table

Model	Driving motor (kW)		Q (m ³ /h)	4	2	3	4	5	6	7
Model	(kW)	(hp)	Q (III°/II)	'		, s	4	5		'
HF, HX, HN4-20	0.37	0.5		19	18	17	15	12.5	10	8
HF, HX, HN4-30	0.55	0.75		28	27	26	23.5	20.5	17	13
HF, HX, HN4-40	0.75	1	H (m)	37.5	36	34	31	27	23	19
HF, HX, HN4-50	1.1	1.5	(111)	47	45	42.5	39	34	29	23
HF, HX, HN4-60	1.1	1.5		56	54	51	47	41.5	35.5	28

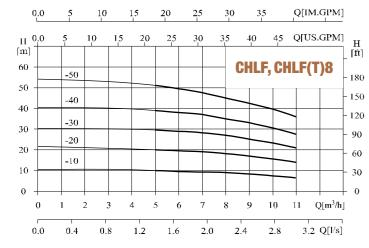
Size and weight

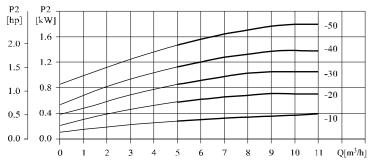
			Size (mm)								
Motor	Model	L1	L2	L3	D	Н	K				
	HF, HX, HN4-20	329	105	102	145	215/230	/96	15			
	HF, HX, HN4-30	356	132	129	145	215/230	/96	15			
Three-phase/ Single-phase	HF, HX, HN4-40	416	162	156	170	225/245	/100	17			
Cirigio pridoc	HF, HX, HN4-50	455	188	183	170	225/245	/100	17			
	HF, HX, HN4-60	482	213	210	170	225/245	/100	17			

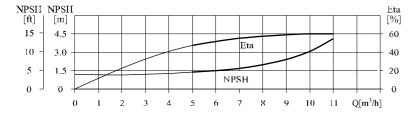
8 | HYDROO

HF, HX, HN 8

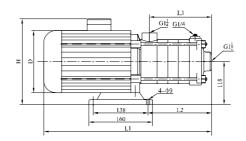
Performance curve ISO9906 Annex A 2900rpm

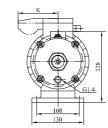






Installation sketch





Performance table

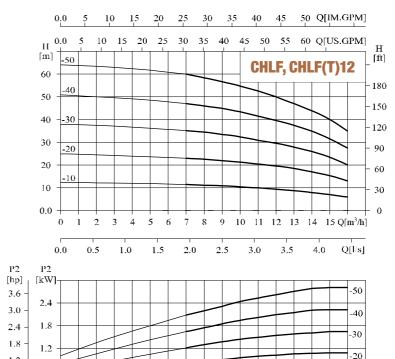
Madal	Driving motor (kW)		Q (m ³ /h)	5	6	7	8	9	10	11
Model	(kW)	(hp)	Q (III°/II)	5		,	•	9	10	''
HF, HX, HN8-10	0.75	1		10	9.5	9.3	9	8	7.5	7
HF, HX, HN8-20	0.75	1		20	19.5	19	18	17	15.5	14
HF, HX, HN8-30	1.1	1.5	H (m)	29.5	29	28	27	25	23	21
HF, HX, HN8-40	1.5	2	(11)	39	38	37	35	33	30.5	27.5
HF, HX, HN8-50	2.2	3		51	49.5	47.5	45	42.5	39.5	36

Size and weight

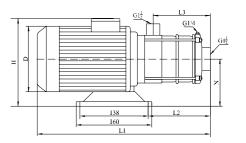
Matau	Madel			Weight (kg)				
Motor	Model	L1	L2	L3	D	Н	K	
	HF, HX, HN8-10	395	126	108	170	230/265	/100	20
	HF, HX, HN8-20	395	126	108	170	230/265	/100	20
Three-phase/ Single-phase	HF, HX, HN8-30	425	156	138	170	230/265	/100	25
Olligic priase	HF, HX, HN8-40	490	186	168	180	240/270	/100	28
	HF, HX, HN8-50	520	216	198	180	240/270	/100	30

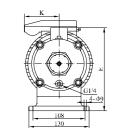
HF, HX, HN 12

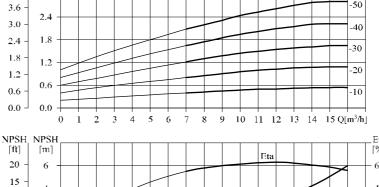
Performance curve ISO9906 Annex A 2900rpm



Installation sketch







1 2 3 4 5 6 7 8 9 10 11 12 13 14 15 Q[m³/h]

Performance table

10

Model	Driving m	otor (kW)	Q	7	8		10	44	12	13	44	15	16
Model	(kW) (hı	(hp)	(m³/h)	'	0	9	10	11	12	13	14	15	10
HF, HX, HN12-10	0.75	1		11.5	11.2	11	10.5	10	9.5	9	8	7	6
HF, HX, HN12-20	1.2	1.6		23	22.5	22	21.5	20.5	19.5	18.5	17	15.5	13
HF, HX, HN12-30	1.8	2.4	H (m)	35	34.5	33.5	32.5	31	29.5	28	26	23.5	20
HF, HX, HN12-40	2.4	3.3	()	47	46	45	43.5	41.5	39.5	37.5	35	31.5	27.5
HF, HX, HN12-50	3	4		60	58	56.5	55	52.5	50	47	44	40	35

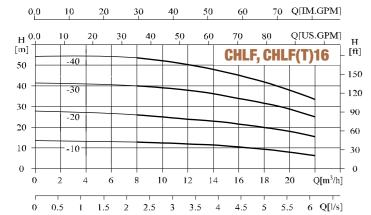
Size and weight

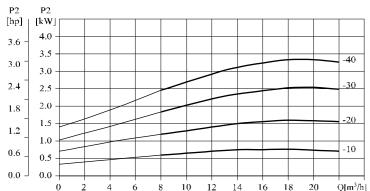
			Size (mm)										
Motor	Model	L1	L2	L3	Н	D	Е	N	K	(kg)			
	HF, HX, HN12-10	395	126	108	230/265	170	228	118	/100	20			
	HF, HX, HN12-20	395	126	108	230/265	170	228	118	/100	21			
Three-phase/ Single-phase	HF, HX, HN12-30	460	156	138	240/270	180	228	118	/100	25			
Single pridee	HF, HX, HN12-40	460	186	168	240/270	180	228	118	/100	29			
	HF, HX, HN12-50	555	216	198	270/	195	240	126		34			

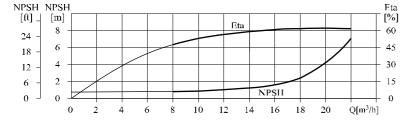
10 HYDROO HF, HX, HN SERIES 11

HF, HX, HN 16

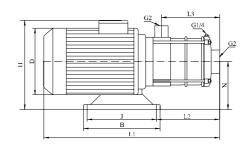
Performance curve ISO9906 Annex A 2900rpm

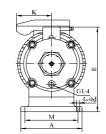






Installation sketch





Performance table

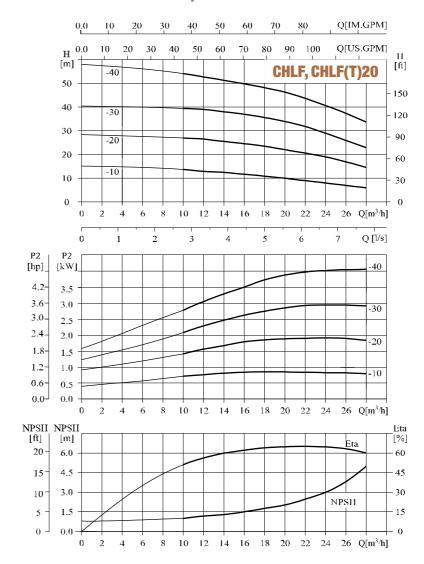
Model	Driving motor (kW)		Q	8	10	12	14	16	18	20	22	
Wodei	(kW)	(hp)	(m³/h)	•	10	12	14	10	10	20	22	
HF, HX, HN16-10	1.1	1.5		12.8	12.5	12	11.5	10.5	9.5	8	7	
HF, HX, HN16-20	2.2	3	Н	26	25	24	23	21.7	20	18	15.5	
HF, HX, HN16-30	3	4	(m)	40	39	38	36	34	31.5	29	25	
HF, HX, HN16-40	4	5.5		53,5	52	50	48	45	42	38	33.5	

Size and weight

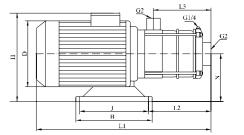
Mateu	No. del	Size (mm)													Weight
Motor N	Model	L1	L2	L3	Н	D	Е	Ν	Α	М	В	J	d	K	(kg)
Three-phase/ Single-phase	HF, HX, HN16-10	423	151	126	230/265	170	227	117	130	108	160	138	9	/100	17.5
	HF, HX, HN16-20	455	151	126	240/270	180	228	118	130	108	160	138	9	/100	27
	HF, HX, HN16-30	561	196	171	270/	195	240	130	130	108	160	138	9		33
	HF, HX, HN16-40	621	340	216	270/	220	230	120	230	190	170	140	12		41

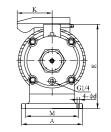
HF, HX, HN 20

Performance curve ISO9906 Annex A 2900rpm



Installation sketch





Performance table

Model	Driving motor (kW)		Q 10		12	14	16	18	20	22	24	26	28
Wiodei	(kW)	(hp)	(m ³ /h)	10	12	14	10	10	20	22	24	20	20
HF, HX, HN20-10	1.1	1.5	Н	13.5	13	12.5	12	11	10	9	8	7	6
HF, HX, HN20-20	2.2	3		27	26.5	25.5	25	23.5	22	20.5	18.5	17	14.5
HF, HX, HN20-30	4	5.5	(m)	39.5	39	38	37.5	35.5	34	31.5	29	26	23
HF, HX, HN20-40	4.4	6		53	52	51	50	48.5	46.5	43	40	36	32.5

Size and weight

Maken	Madal	Size (mm)													
Motor	Model	L1	L2	L3	Н	D	Е	Ν	Α	М	В	J	d	K	(kg)
	HF, HX, HN20-10	423	151	126	230/265	170	227	117	130	108	160	138	9	/100	17.5
Three-phase/	HF, HX, HN20-20	455	151	126	240/270	180	228	118	130	108	160	138	9	/100	27
Single-phase	HF, HX, HN20-30	576	294	171	270/	220	230	120	230	190	170	140	12		41
	HF, HX, HN20-40	621	340	216	270/	220	230	120	230	190	170	140	12		44

12 HYDROO HF, HX, HN SERIES | 13

Notos	
Notes	



Be pumping partners

HYDROO Pump Industries SL

Carrer La Banyeta Nova, 11 Polígon Industrial La Banyeta 17843 Palol de Revardit Catalonia. Spain Tel. +34 972 394 654 E-mail: info@hydroo.com www.hydroo.com

201816-CTL-HFHXHN-EN subject to amendments

